CDS1215-MEC mechanical devices - Measurement range 0 up to 15 000 mm

Specifications:

Measurement range 0 up to 15 000 mm Circumference drum 300 mm/turn

Adaptable with all of our incremental or absolute encoders Sensing device

Material Body and cover - aluminium (RohS) Measuring cable - Stainless steel

Cable diameter 0,90 mm Standard linearity

+/- 0,05% f.s.

+/- 0,01% f.s. (optional)

Max. Velocity 10 m/s

Max. Acceleration 4 m/s2 (before cable deformation)

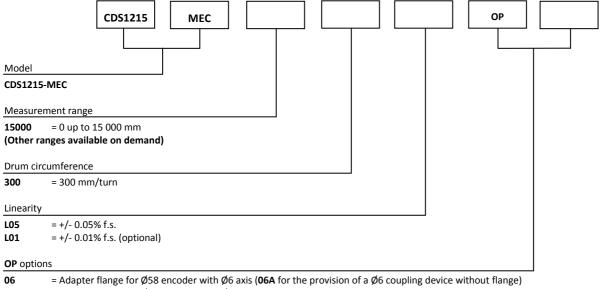
Weight ≈ 8kg -20° to +80°C Operating temperature -30° to +80°C Storage temperature



Cable forces:

Measurement range in mm	Min. pull-out force	Max. pull-out force
15 000	≈ 10,50 N	≈ 15,00 N

Ordering reference:



= Adapter flange for Ø58 encoder with Ø10 axis 10

= Adapter flange for Ø90 encoder with Ø12 axis (12A for the provision of a Ø6 coupling device without flange) 12

= Complete anodizing AC

= Cleaning brush for the cable BR = Low temperature (down to -30°C) BT

СP = Fixing of the measuring cable with a clevis

М6 = Fixing of the measuring cable with a M6 threaded rod

= Water evacuation holes + ex. 180 for 180° holes (see the options page for further details)

If no option is specified for the adapter flange, the draw-wire sensor will be supplied as standard with a \emptyset 10 coupling brace without a flange. For the adaptation of an encoder or other sensor device which does not belong to our range, please contact us.

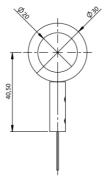
Reference example: CDS1215-MEC-15000-300-L05-OP-10-AC



Cable attachment head:

Standard

Measuring cable attachment with a lug.



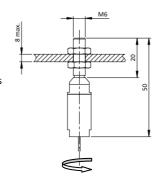
Cable attachment fitted with a M6 threaded rod:

OP-M6

The rod attachment uses a threaded rod with 2 nuts (provided).

The required thickness of the plate does not exceed 5 mm.

The attachment mounted on ball bearings allows a free rotation relative to the measurement cable.

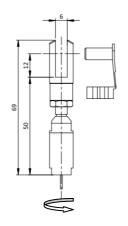


Cable attachment with a clevis:

OP-CP

The attachment of the clevis is done using a pin (provided).

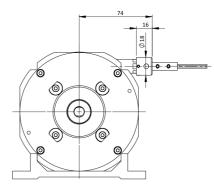
The attachment mounted on ball bearings allows a free rotation relative to the measurement cable.



Cleaning brush for the cable:

OP-BR

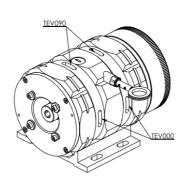
The cleaning brush wipes the cable in dusty or humid environments.



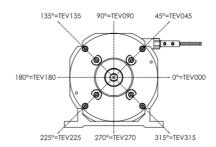
Water evacuation holes:

OP-TEV

The holes allow the natural flow of fluids out of the sensor in order to avoid their accumulation in the system.



Please specify the implantation angle of the drain holes on the drawing below.
(All value between 0 and 360°)

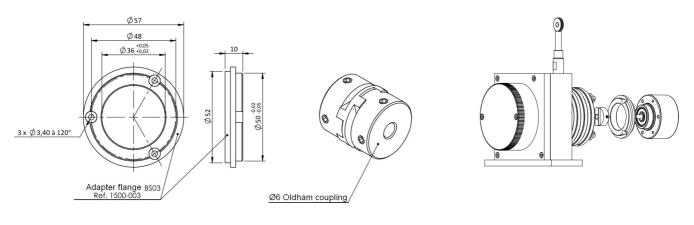




Adapter flanges

Adaptation for an encoder of diameter 58mm, and shaft diameter 6mm

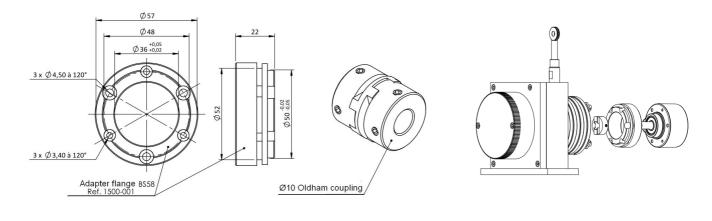
<u>OP-06:</u> Adaptation flange + Ø6 Oldham coupling <u>OP-06A:</u> Ø6 Oldham coupling without adaptation flange



Adaptation for an encoder of diameter 58mm, and shaft diameter 10mm

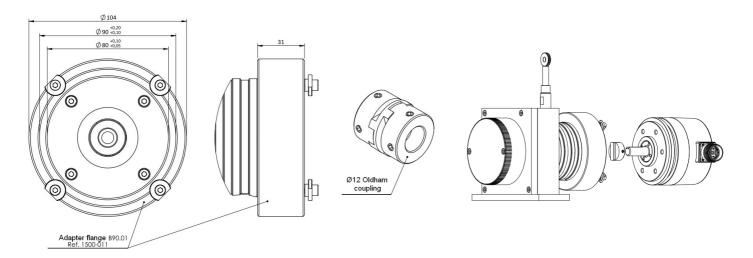
OP-10: Adaptation flange + Ø10 Oldham coupling

Without specification, a MEC series draw-wire sensor will always be delivered with an Oldham coupling Ø10 without adaptation flange.



Adaptation for an encoder of diameter 90mm, and shaft diameter 12mm

<u>OP-12:</u> Adaptation flange + Ø12 Oldham coupling <u>OP-12A:</u> Ø12 Oldham coupling without adaptation flange





Dimensional Drawing

